Bore Micrometers

HOLTEST / BOREMATIC



Catalog No. E4280-568, 468, 368

Holtest Series micrometers make three-point / two-point bore diameter measurements at top accuracy



World Class, High Performance, High Accuracy Three-Point / Two-Point bore Micrometers



The performance of the well-established Mitutoyo Holtest series, well-known for their highly stable three-point self-centering action, has been further enhanced by coating the contact surfaces with titanium nitride.

Borematic

- Titanium-coated measuring pins provide excellent durability and impact resistance and allow the instrument to measure right to the bottom of a blind hole.
- Digital display with quick-action lever operation enables easy and speedy measurement.
- Built-in Absolute System eliminates the necessity to set the origin point at every power-on. The system is also immune to over-speed errors, thus increasing the reliability of measurement.
- A tolerance judgment function is built in to allow GO/NG judgment based on user-defined upper and lower limit settings.

Holtest Type II

- Affordably priced, popular Holtest
- The anvils and cone are made from an alloy tool steel with a hardness of HRC60.5 or more.
- Versions for measurement of special forms can be custom manufactured in tool steel.

Digimatic Holtest

- Titanium-coated measuring pins provide excellent durability and impact resistance and allow the instrument to measure right to the bottom of a blind hole.
- DIGIMATIC Holtest is equipped with a digital display for easy readability.
- ABS (absolute) and INC (incremental) measuring modes promote highly efficient working.
- DIGIMATIC Holtest is compatible with statistical process control systems and measurement support systems.
- DIGIMATIC Holtest is able to memorize two preset values for the datum point.
- Function lock key prevents changing the datum point accidentally.

Holtest

- Titanium-coated measuring pins provide excellent durability and impact resistance and allow the instrument to measure right to the bottom of a blind hole
- Three-point design assures self-centering action for stable measurements in the range above 8mm bore diameter.
- Bore micrometers fitted with the constant-force ratchet enable consistent measurements with minimum variation between operators.

Titanium Coated Measuring Pins

Applying a titanium-nitride coating to the contact faces of the measuring pins has improved durability and abrasion resistance. With this coating the pin material can be changed from carbide to hardened steel to provide extra toughness for preventing a contact face being chipped during measurement.

Hardness Shear strength

Comparison of Pin Materials

	(Hv)	(N/mm²)
Titanium- coated steel	1700-2000	4000
Carbide	1330-1530	1220-1800

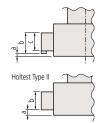
Inspection Certificate Supplied as Standard.

The Inspection Certificate supplied with each instrument, which assures product quality and safety, cannot be used for obtaining a Calibration Certificate since the purchase date is not stated. Mitutoyo will issue a calibration certificate, at cost, on request.

Measuring a Blind Hole

Measuring pins attached to the anvils permit measuring the diameter of a blind hole almost down to the bottom.

*The Holtest type II does not use measuring pins.



			Offit. IIIII
Measuring Range	a	b	С
2-6	_	_	2
6-12	2	_	2.5
12-20	0.3 (2.6)	5.6	3.5 (3.5)
20-30	0.3 (3.4)	8.3	5.2 (5.2)
30-50	0.3 (3.4)	13	10 (10)
50-100 / 50-125* *Borematic	0.3 (3.4)	17	14 (14)
100-300	12.4 (19.6)	21	13.8 (13.8)
(): Holtest Type II			

Unit: mm

Measuring Deep Holes

An extension tube (optional accessory) can be fitted to enable measurement of deep holes.



Borematic

Individual Gages: includes one digital display unit and one interchangeable measuring head (plus adapter if required)

Metric		Inch/Metr	ic	with tita	nium coated measuring pins
Size range	Order No.	Size range	Order No.	Accuracy*	Extension tube
6-8mm	568-331	.275"350"	568-431	±5μm (within 5μm)	100mm (952322)
8-10mm	568-332	.350"425"	568-432	±5μm (within 5μm)	100mm (952322)
10-12mm	568-333	.425"500"	568-433	±5μm (within 5μm)	100mm (952322)
12-16mm	568-334-10	.50"65"	568-434-10	±5μm (within 5μm)	150mm (952621)
16-20mm	568-335-10	.65"80"	568-435-10	±5μm (within 5μm)	150mm (952621)
20-25mm	568-336-10	.8"-1.0"	568-436-10	±6μm (within 6μm)	150mm (952622)
25-30mm	568-337-10	1.0"-1.2"	568-437-10	±6μm (within 6μm)	150mm (952622)
30-40mm	568-338-10	1.2"-1.6"	568-438-10	±6μm (within 6μm)	150mm (952622)
40-50mm	568-339-10	1.6"-2.0"	568-439-10	±6μm (within 6μm)	150mm (952622)
50-63mm	568-340-10	2.0"-2.5"	568-440-10	±6μm (within 6μm)	150mm (952623)
62-75mm	568-341-10	2.5"-3.0"	568-441-10	±6μm (within 6μm)	150mm (952623)
75-88mm	568-342-10	3.0"-3.5"	568-442-10	±6μm (within 6μm)	150mm (952623)
87-100mm	568-343-10	3.5"-4.0"	568-443-10	±6μm (within 6μm)	150mm (952623)
100-113mm	568-344-10	4.0"-4.5"	568-444-10	±6μm (within 6μm)	150mm (952623)
112-125mm	568-345-10	4.5"-5.0"	568-445-10	±6μm (within 6μm)	150mm (952623)
50-75mm	568-346-10	2.0"-3.0"	568-446-10	±6μm (within 6μm)	150mm (952623)
75-100mm	568-347-10	3.0"-4.0"	568-447-10	±6μm (within 6μm)	150mm (952623)
100-125mm	568-348-10	4.0"-5.0"	568-448-10	±6μm (within 6μm)	150mm (952623)
*Instrumental error excluding quantizing error (maximum error)					

Technical Data

Accuracy: Refer to the order No. list.
Resolution: 0.001mm or .00005"/0.001mm
Measuring pins: Carbide or titanium-coated alloy

steel* (*over 12mm/.5" models)

Measuring method: Three-point contact

Display: LCD

Battery: SR44 (1pc.) (938882) Battery life: Approx. 1 year

Functions

Zero-Set, presetting, GO/NO-GO judgment, power on/off, inch/mm conversion (inch/mm type only), SPC data output, data hold

Optional Accessory

937387: SPC cable (1m) **965013**: SPC cable (2m)

---: Extension tube (refer to the order No. list)



Extension rod

Complete-Unit Gage Sets: includes several individual gages to cover the overall size range of the set

Metric	l	with	titanium coated measuring pins
Overall range	Order No.	Range of Individual gages	Setting rings included
6-12mm	568-981	6-8, 8-10, 10-12mm	ø8mm, ø10mm
12-25mm	568-982-10	12-16, 16-20, 20-25mm	ø16mm, ø20mm
25-50mm	568-983-10	25-30, 30-40, 40-50mm	ø30mm, ø40mm
50-75mm	568-984-10	50-63, 62-75mm	ø62mm
75-100mm	568-985-10	75-88, 87-100mm	ø87mm
50-100mm	568-986-10	50-75*, 75-100mm*	ø62mm, ø87mm

^{*}with interchangeable measuring pins (4 sets)

Inch/Metric		with titanium coated measuring pins		
Overall range	Order No.	Range of Individual gages	Setting rings included	
.275"5"	568-987	.27535", .35425", .4255"	.35" DIA., .425" DIA.	
.5"-1"	568-988-10	.565", .658", .8-1"	.65" DIA., .8" DIA.	
1"-2"	568-989-10	1-1.2", 1.2-1.6", 1.6-2"	1.2" DIA., 1.6" DIA.	
2"-3"	568-990-10	2-2.5", 2.5-3"	2.5" DIA.	
3"-4"	568-991-10	3-3.5", 3.5-4"	3.5" DIA.	
2"-4"	568-992-10	2-3"*, 3-4"*	2.5" DIA., 3.5" DIA.	

^{*}with interchangeable measuring pins (4 sets)

Interchangeable-Head Sets: includes one digital display unit with several interchangeable measuring heads (and adapters as required) to cover the total size range plus one extension tube

Metric	I	with	titanium coated measuring pins
Overall range	Order No.	Range of each head	Setting rings included
6-12mm	568-971	6-8, 8-10, 10-12mm	ø8mm, ø10mm
12-25mm	568-972-10	12-16, 16-20, 20-25mm	ø16mm, ø20mm
25-50mm	568-973-10	25-30, 30-40, 40-50mm	ø30mm, ø40mm
50-100mm	568-974-10	50-63, 62-75, 75-88, 87-100mm	ø62mm, ø87mm
50-100mm	568-975-10	50-75*, 75-100mm*	ø62mm, ø87mm

^{*}with interchangeable measuring pins (4 sets)

Inch/Metric		with t	itanium coated measuring pins
Overall range	Order No.	Range of each head	Setting rings included
.275"5"	568-976	.27535", .35425", .4255"	.35" DIA., .425" DIA.
.5"-1"	568-977-10	.565", .658", .8-1"	.65" DIA., .8" DIA.
1"-2"	568-978-10	1-1.2", 1.2-1.6", 1.6-2"	1" DIA., 1.6" DIA.
2"-4"	568-979-10	2-2.5", 2.5-3", 3-3.5", 3.5-4"	2.5" DIA., 3.5" DIA
2"-4"	568-980-10	2-3"*, 3-4"*	2.5" DIA., 3.5" DIA

*with interchangeable measuring pins (4 sets)







Digimatic Holtest at C Holtest

Individual Gages: includes one combination display unit and one interchangeable measuring head

Metric		Inch/Metric		with tital	nium coated measuring pins
Range	Order No.	Range	Order No.	Accuracy*	Extension tube
6-8mm	468-161	.275"35"	468-261	±2μm (within 2μm)	100mm (952322)
8-10mm	468-162	.35"425"	468-262	±2μm (within 2μm)	100mm (952322)
10-12mm	468-163	.425"5"	468-263	±2μm (within 2μm)	100mm (952322)
12-16mm	468-164	.5"65"	468-264	±2μm (within 2μm)	150mm (952621)
16-20mm	468-165	.65"8"	468-265	±2μm (within 2μm)	150mm (952621)
20-25mm	468-166	.8"-1"	468-266	±3μm (within 3μm)	150mm (952622)
25-30mm	468-167	1"-1.2"	468-267	±3μm (within 3μm)	150mm (952622)
30-40mm	468-168	1.2"-1.6"	468-268	±3μm (within 3μm)	150mm (952622)
40-50mm	468-169	1.6"-2"	468-269	±3μm (within 3μm)	150mm (952622)
50-63mm	468-170	2"-2.5"	468-270	±3μm (within 3μm)	150mm (952623)
62-75mm	468-171	2.5"-3"	468-271	±3μm (within 3μm)	150mm (952623)
75-88mm	468-172	3"-3.5"	468-272	±3μm (within 3μm)	150mm (952623)
87-100mm	468-173	3.5"-4"	468-273	±3μm (within 3μm)	150mm (952623)
100-125mm	468-174	4"-5"	468-274	±5μm (within 5μm)	150mm (952623)
125-150mm	468-175	5"-6"	468-275	±5μm (within 5μm)	150mm (952623)
150-175mm	468-176	6"-7"	468-276	±5μm (within 5μm)	150mm (952623)
175-200mm	468-177	7"-8"	468-277	±5μm (within 5μm)	150mm (952623)
200-225mm	468-178	8"-9"	468-278	±5μm (within 5μm)	150mm (952623)
225-250mm	468-179	9"-10"	468-279	±5μm (within 5μm)	150mm (952623)
250-275mm	468-180	10"-11"	468-280	±5μm (within 5μm)	150mm (952623)
275-300mm	468-181	11"-12"	468-281	±5μm (within 5μm)	150mm (952623)

^{*}Instrumental error excluding quantizing error (maximum error)

Complete-Unit Sets: includes several individual gages to cover the overall size range of the set

Metric	I	with	titanium coated measuring pins
Overall range	Order No.	Range of Individual gages	Setting rings included
6-12mm	468-981	6-8, 8-10, 10-12mm	ø8mm, ø10mm
12-25mm	468-982	12-16, 16-20, 20-25mm	ø16mm, ø20mm
25-50mm	468-983	25-30, 30-40, 40-50mm	ø30mm, ø40mm
50-75mm	468-984	50-63, 62-75mm	ø62mm
75-100mm	468-985	75-88, 87-100mm	ø87mm

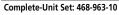
_ Inch/Metric _ with titanium coated meas			titanium coated measuring pins
Overall range	Order No.	Range of Individual gages	Setting rings included
.275"5"	468-986	.27535", .35425", .4255"	.35" DIA., .425" DIA.
.5"-1"	468-987	.565", .658", .8-1"	.65" DIA., .8" DIA.
1"-2"	468-988	1-1.2", 1.2-1.6", 1.6-2"	1.2" DIA., 1.6" DIA.
2"-3"	468-989	2-2.5", 2.5-3"	2.5" DIA.
3"-4"	468-990	3-3.5", 3.5-4"	3.5" DIA.

Interchangeable-Head Gage Sets: includes one combination display unit with several interchangeable measuring heads to cover the total size range plus one extension tube

		5 ,	
Metric	1	with	titanium coated measuring pins
Range	Order No.	Range of each head	Setting rings included
6-12mm	468-971	6-8, 8-10, 10-12mm	ø8mm, ø10mm
12-20mm	468-972	12-16, 16-20mm	ø16mm
20-50mm	468-973	20-25, 25-30, 30-40, 40-50mm	ø25mm, ø40mm
50-100mm	468-974	50-63, 62-75, 75-88, 87-100mm	ø62mm, ø87mm
100-200mm	468-975	100-125, 125-150, 150-175, 175-200mm	ø125mm, ø175mm

Inch/Me	etric	with	titanium coated measuring pins
Range	Order No.	Range of each head	Setting rings included
.275"5"	468-976	.27535", .35425", .4255"	.35" DIA., .425" DIA.
.5"8"	468-977	.565", .658"	.65" DIA.
.8"-2"	468-978	.8-1", 1-1.2", 1.2-1.6", 1.6-2"	1" DIA., 1.6" DIA.
2"-4"	468-979	2-2.5", 2.5-3", 3-3.5", 3.5-4"	2.5" DIA., 3.5" DIA
4"-8"	468-980	4-5", 5-6", 6-7", 7-8"	5" DIA., 7" DIA.







Interchangeable-Head Set: 468-953-10

Technical Data

Accuracy: Refer to the order No. list.
Resolution: 0.001mm or .00005"/0.001mm

(over 5" models: .0001"/0.001mm)

Measuring pins: Carbide or titanium-coated alloy steel*

(*over 12mm/.5" models)

Measuring method: Three-point contact

Display: LCD

Battery: SR44 (1pc.), **938882**

Battery life: Approx. 8 months under normal use

Functions

Zero-setting, data hold, data output, preset, inch/mm reading (inch/mm models), function rock, power on/off, origin setting

Alarm: Low voltage, Counting value composition error

Optional Accessories

05CZA662: SPC cable (1m) **05CZA663**: SPC cable (2m)

04AZB157: Mounting plate for micrometer stand

—: Extension tube (refer to the order No. list)





Holtest

Individual Gages: includes a micrometer thimble with measuring head

Metric		Inch/Met	tric	with titan	ium coated measuring pins
Size range	Order No.	Size range	Order No.	Accuracy*	Extension rod
2-2.5mm	368-001	.08"1"	368-021	±2μm (within 2μm)	_
2.5-3mm	368-002	.1"12"	368-022	±2μm (within 2μm)	_
3-4mm	368-003	.12"16"	368-023	±2μm (within 2μm)	_
4-5mm	368-004	.16"2"	368-024	±2μm (within 2μm)	_
5-6mm	368-005	.2"24"	368-025	±2μm (within 2μm)	_
_	_	.24"28"	368-026	±2μm (within 2μm)	_
6-8mm	368-101-10	.275"35"	368-201-10	±2μm (within 2μm)	100mm (952322)
8-10mm	368-102-10	.35"425"	368-202-10	±2μm (within 2μm)	100mm (952322)
10-12mm	368-103-10	.425"5"	368-203-10	±2μm (within 2μm)	100mm (952322)
12-16mm	368-164	.5"65"	368-264	±2μm (within 2μm)	150mm (952621)
16-20mm	368-165	.65"8"	368-265	±2μm (within 2μm)	150mm (952621)
20-25mm	368-166	.8"-1"	368-266	±3µm (within 3µm)	150mm (952622)
25-30mm	368-167	1"-1.2"	368-267	±3μm (within 3μm)	150mm (952622)
30-40mm	368-168	1.2"-1.6"	368-268	±3µm (within 3µm)	150mm (952622)
40-50mm	368-169	1.6"-2"	368-269	±3µm (within 3µm)	150mm (952622)
50-63mm	368-170	2"-2.5"	368-270	±3µm (within 3µm)	150mm (952623)
62-75mm	368-171	2.5"-3"	368-271	±3µm (within 3µm)	150mm (952623)
75-88mm	368-172	3"-3.5"	368-272	±3µm (within 3µm)	150mm (952623)
87-100mm	368-173	3.5"-4"	368-273	±3µm (within 3µm)	150mm (952623)
100-125mm	368-174	4"-5"	368-274	±5μm (within 5μm)	150mm (952623)
125-150mm	368-175	5"-6"	368-275	±5µm (within 5µm)	150mm (952623)
150-175mm	368-176	6"-7"	368-276	±5µm (within 5µm)	150mm (952623)
175-200mm	368-177	7"-8"	368-277	±5μm (within 5μm)	150mm (952623)
200-225mm	368-178	8"-9"	368-278	±5μm (within 5μm)	150mm (952623)
225-250mm	368-179	9"-10"	368-279	±5μm (within 5μm)	150mm (952623)
250-275mm	368-180	10"-11"	368-280	±5μm (within 5μm)	150mm (952623)
275-300mm	368-181	11"-12"	368-281	±5μm (within 5μm)	150mm (952623)

Technical Data

Accuracy: Refer to the order No. list.

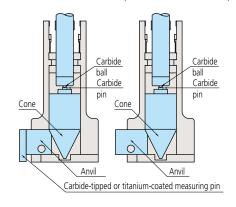
Graduation: 0.001mm, 0.005mm*, .0001" or .0002"*

(*over 12mm or .5" models)

Range	Measuring method	Measuring pin material
2-3mm .0812"	Two-point	Hardened steel (HRC60.5 or more)
3-6mm .1228"	Two-point	Hardened steel (HRC60.5 or more)
6-12mm .285"	Three-point	Carbide
over 12mm over .5"	Three-point	Titanium-coated alloy steel (1700-2000Hv)

Optional Accessory

Extension tube (refer to the order No. list)



Range of each gage

.08-.1", .1-.12" .12-.16", .16-.2", .2-.24",

Gage Sets: includes several individual gages to cover the overall size range of the set

Metric		with	n titanium coated measuring pins
Overall range	Order No.	Range of each gage	Setting rings included
2-3mm	368-906	2-2.5, 2.5-3mm	ø2.5mm
3-6mm	368-907	3-4, 4-5, 5-6mm	ø4mm, ø5mm
6-12mm	368-901-10	6-8, 8-10, 10-12mm	ø8mm, ø10mm
12-20mm	368-912	12-16, 16-20mm	ø16mm
20-50mm	368-913	20-25, 25-30, 30-40, 40-50mm	ø25mm, ø40mm
50-100mm	368-914	50-63, 62-75, 75-88, 87-100mm	ø62mm, ø87mm
100-200mm	368-915	100-125, 125-150, 150-175, 175-200mm	ø125mm, ø175mm

	368-912
368-906	300-312

Overall range

.08"-.12"

.12"-.28"

.275"-.5"

.5"-.8"

.8"-2"

2"-4"

4"-8"

Order No.

368-926


368-927

368-917

368-918

368-919

368-920



with titanium coated measuring pins

.1" DIA.

Setting rings included





Holtest Type II test Type II

Individual Gages: includes a micrometer thimble with measuring head

				J	
Metric		Inch/Metric			
Range	Order No.	Range	Order No.	Accuracy	Extension tube
12-16mm	368-764	.5"65"	368-864	±2μm (within 2μm)	150mm (952621)
16-20mm	368-765	.65"8"	368-865	±2μm (within 2μm)	150mm (952621)
20-25mm	368-766	.8"-1"	368-866	±3μm (within 3μm)	150mm (952622)
25-30mm	368-767	1"-1.2"	368-867	±3μm (within 3μm)	150mm (952622)
30-40mm	368-768	1.2"-1.6"	368-868	±3μm (within 3μm)	150mm (952622)
40-50mm	368-769	1.6"-2"	368-869	±3μm (within 3μm)	150mm (952622)
50-63mm	368-770	2"-2.5"	368-870	±3μm (within 3μm)	150mm (952623)
62-75mm	368-771	2.5"-3"	368-871	±3μm (within 3μm)	150mm (952623)
75-88mm	368-772	3"-3.5"	368-872	±3μm (within 3μm)	150mm (952623)
87-100mm	368-773	3.5"-4"	368-873	±3μm (within 3μm)	150mm (952623)
100-125mm	368-774	4"-5"	368-874	±5μm (within 5μm)	150mm (952623)
125-150mm	368-775	5"-6"	368-875	±5μm (within 5μm)	150mm (952623)
150-175mm	368-776	6"-7"	368-876	±5μm (within 5μm)	150mm (952623)
175-200mm	368-777	7"-8"	368-877	±5μm (within 5μm)	150mm (952623)
200-225mm	368-778	8"-9"	368-878	±5μm (within 5μm)	150mm (952623)
225-250mm	368-779	9"-10"	368-879	±5μm (within 5μm)	150mm (952623)
250-275mm	368-780	10"-11"	368-880	±5μm (within 5μm)	150mm (952623)
275-300mm	368-781	11"-12"	368-881	±5μm (within 5μm)	150mm (952623)

Technical Data

Accuracy: Refer to the list of specifications.
Graduation: 0.001mm or .0002 "
Measuring method: Three-point method
Contact point: Carbide-tipped

Gage Sets: includes several individual gages to cover the overall size range of the set

Metric			
Overall range	Order No.	Range of each gage	Setting rings included
12-20mm	368-991	12-16, 16-20mm	ø16mm
20-50mm	368-992	20-25, 25-30, 30-40, 40-50mm	ø25mm, ø40mm
50-100mm	368-993	50-63, 62-75, 75-88, 87-100mm	ø62mm, ø87mm
100-200mm	368-994	100-125, 125-150, 150-175, 175-200mm	ø125mm, ø175mm

Inch/Metric				
Order No.	Range of each gage	Setting rings included		
368-995	.565", .658"	.65" DIA.		
368-996	.8-1", 1-1.2", 1.2-1.6", 1.6-2"	1" DIA., 1.6" DIA.		
368-997	2-2.5", 2.5-3", 3-3.5", 3.5-4"	2.5" DIA., 3.5" DIA.		
368-998	4-5", 5-6", 6-7", 7-8"	5" DIA., 7" DIA.		
	Order No. 368-995 368-996 368-997	Order No. Range of each gage 368-995 .565", .658" 368-996 .8-1", 1-1.2", 1.2-1.6", 1.6-2" 368-997 2-2.5", 2.5-3", 3-3.5", 3.5-4"		









Optional Setting Rings



Features

- Used for quick zero adjustment of dial bore gages, Holtest, and inside micrometers.
- Actual inside diameter is marked on each ring.
- Ceramic Setting Rings are also available. Anticorrosion treatment is usually not required when handling Ceramic Setting Rings, resulting in simple maintenance and storage.

Technical Data

Maximum difference between the nominal size and the actual diameter of setting rings:

- ±0.01mm for ø1-45mm
- ±0.02mm for ø50-300mm
- ±.0004" for .1"-1.8" DIA.
- $\pm.0008"$ for 2"-12" DIA.

Cylindricity of setting rings:

- 1.0µm for ø1-60mm
- 1.5µm for ø62-90mm
- 2.0µm for ø100-150mm
- 2.5µm for ø175-225mm
- 3.0µm for ø250-300mm
- .00004" for .1"-2.4" DIA.
- .00006" for 2.5"-3.6" DIA.
- .00008" for 4"-6" DIA.
- .00010" for 7"-9" DIA.
- .00012" for 10"-12" DIA.



Order No.

Accuracy

.1" 177-209 ±.00004" .16" 177-206 ±.00004" .24" 177-207 ±.00004" .275" 177-281 / 177-522* ±.00004" .35" 177-179 / 177-523* ±.00004" .425" 177-283 / 177-524* ±.00004" .50" 177-180 / 177-525* ±.00004" .60" 177-181 ±.00004" .65" 177-182 / 177-527* ±.00004" .70" 177-183 ±.00004" .80" 177-287 / 177-529* ±.00004" 1.0" 177-184 / 177-530* ±.00004" 1.2" 177-289 / 177-531* ±.00004" 1.4" 177-185 / 177-532* ±.00004" 1.8" 177-186 / 177-534* ±.00004" 2.0" 177-187 ±.00004" 2.4" 177-293 ±.00004" 2.5" 177-315 ±.00006" 3.0" 177-317 ±.00006" 3.5" 177-319 ±.00006" 3.6" 177-295 ±.00006" 5.0" 177-297 ±.00008" 6.0"	SIZE	Order No.	Accuracy
.24" 177-207 ±.00004" .275" 177-281 / 177-522* ±.00004" .35" 177-179 / 177-523* ±.00004" .425" 177-283 / 177-524* ±.00004" .50" 177-180 / 177-525* ±.00004" .60" 177-181 ±.00004" .65" 177-182 / 177-527* ±.00004" .70" 177-183 ±.00004" .80" 177-287 / 177-529* ±.00004" 1.0" 177-184 / 177-530* ±.00004" 1.2" 177-289 / 177-531* ±.00004" 1.6" 177-291 / 177-532* ±.00004" 1.8" 177-186 / 177-534* ±.00004" 2.0" 177-187 ±.00004" 2.5" 177-187 ±.00006" 3.0" 177-315 ±.00006" 3.0" 177-315 ±.00006" 3.2" 177-295 ±.00006" 3.5" 177-319 ±.00006" 3.6" 177-399 ±.00008" 5.0" 177-301 ±.00008"	.1"	177-209	±.00004"
.275" 177-281 / 177-522* ±.00004" .35" 177-179 / 177-523* ±.00004" .425" 177-283 / 177-524* ±.00004" .50" 177-180 / 177-525* ±.00004" .60" 177-181 ±.00004" .65" 177-182 / 177-527* ±.00004" .70" 177-183 ±.00004" .80" 177-287 / 177-529* ±.00004" 1.0" 177-184 / 177-530* ±.00004" 1.2" 177-289 / 177-531* ±.00004" 1.4" 177-291 / 177-532* ±.00004" 1.8" 177-186 / 177-534* ±.00004" 2.0" 177-187 ±.00004" 2.4" 177-293 ±.00004" 2.5" 177-315 ±.00006" 3.0" 177-315 ±.00006" 3.0" 177-317 ±.00006" 3.5" 177-319 ±.00006" 3.5" 177-399 ±.00006" 5.0" 177-301 ±.00008" 6.0" 177-303 ±.00010"	.16"	177-206	±.00004"
.35" 177-179 / 177-523* ±.00004" .425" 177-283 / 177-524* ±.00004" .50" 177-180 / 177-525* ±.00004" .60" 177-181 ±.00004" .65" 177-182 / 177-527* ±.00004" .80" 177-183 ±.00004" .80" 177-287 / 177-529* ±.00004" 1.0" 177-184 / 177-530* ±.00004" 1.2" 177-289 / 177-531* ±.00004" 1.4" 177-185 / 177-532* ±.00004" 1.8" 177-186 / 177-534* ±.00004" 2.0" 177-187 ±.00004" 2.4" 177-293 ±.00004" 2.5" 177-315 ±.00006" 3.0" 177-317 ±.00006" 3.0" 177-317 ±.00006" 3.5" 177-319 ±.00006" 3.6" 177-189 ±.00006" 4.0" 177-297 ±.00008" 5.0" 177-301 ±.00000" 8.0" 177-303 ±.00010" 8.0" 177-307 ±.00010" 10.0" 17	.24"	177-207	±.00004"
.425" 177-283 / 177-524* ±.00004" .50" 177-180 / 177-525* ±.00004" .60" 177-181 ±.00004" .65" 177-182 / 177-527* ±.00004" .70" 177-183 ±.00004" .80" 177-287 / 177-529* ±.00004" 1.0" 177-184 / 177-530* ±.00004" 1.2" 177-289 / 177-531* ±.00004" 1.4" 177-185 / 177-532* ±.00004" 1.8" 177-186 / 177-533* ±.00004" 2.0" 177-187 ±.00004" 2.4" 177-293 ±.00006" 2.8" 177-315 ±.00006" 3.0" 177-317 ±.00006" 3.2" 177-295 ±.00006" 3.5" 177-319 ±.00006" 3.6" 177-297 ±.00008" 5.0" 177-299 ±.00008" 6.0" 177-301 ±.00010" 8.0" 177-305 ±.00010" 9.0" 177-309 ±.00012" 11.0" 177-311 ±.000012"	.275"	177-281 / 177-522*	±.00004"
.50" 177-180 / 177-525* ±.00004" .60" 177-181 ±.00004" .65" 177-182 / 177-527* ±.00004" .70" 177-183 ±.00004" .80" 177-287 / 177-529* ±.00004" 1.0" 177-184 / 177-530* ±.00004" 1.2" 177-289 / 177-531* ±.00004" 1.4" 177-185 / 177-532* ±.00004" 1.8" 177-186 / 177-534* ±.00004" 2.0" 177-187 ±.00004" 2.4" 177-293 ±.00006" 2.8" 177-188 ±.00006" 3.0" 177-315 ±.00006" 3.2" 177-295 ±.00006" 3.5" 177-319 ±.00006" 3.6" 177-297 ±.00008" 5.0" 177-299 ±.00008" 6.0" 177-301 ±.00010" 8.0" 177-305 ±.00010" 9.0" 177-309 ±.00012" 11.0" 177-311 ±.00012"	.35"	177-179 / 177-523*	±.00004"
.60" 177-181 ±.00004" .65" 177-182 / 177-527* ±.00004" .70" 177-183 ±.00004" .80" 177-287 / 177-529* ±.00004" 1.0" 177-184 / 177-530* ±.00004" 1.2" 177-289 / 177-531* ±.00004" 1.4" 177-185 / 177-532* ±.00004" 1.6" 177-291 / 177-533* ±.00004" 2.0" 177-187 ±.00004" 2.4" 177-293 ±.00004" 2.5" 177-315 ±.00006" 3.0" 177-317 ±.00006" 3.2" 177-295 ±.00006" 3.5" 177-319 ±.00006" 3.6" 177-297 ±.00008" 5.0" 177-299 ±.00008" 6.0" 177-301 ±.00000" 8.0" 177-305 ±.00010" 9.0" 177-309 ±.00012" 11.0" 177-311 ±.00012"	.425"	177-283 / 177-524*	±.00004"
.65" 177-182 / 177-527* ±.00004" .70" 177-183 ±.00004" .80" 177-287 / 177-529* ±.00004" 1.0" 177-184 / 177-530* ±.00004" 1.2" 177-289 / 177-531* ±.00004" 1.4" 177-185 / 177-532* ±.00004" 1.6" 177-291 / 177-533* ±.00004" 2.0" 177-187 ±.00004" 2.0" 177-187 ±.00004" 2.5" 177-315 ±.00006" 3.0" 177-315 ±.00006" 3.0" 177-317 ±.00006" 3.5" 177-319 ±.00006" 3.5" 177-319 ±.00006" 3.6" 177-297 ±.00008" 5.0" 177-299 ±.00008" 6.0" 177-301 ±.00008" 7.0" 177-303 ±.00010" 8.0" 177-307 ±.00010" 10.0" 177-309 ±.00012"		177-180 / 177-525*	±.00004"
.70" 177-183 ±.00004" .80" 177-287 / 177-529* ±.00004" 1.0" 177-184 / 177-530* ±.00004" 1.2" 177-289 / 177-531* ±.00004" 1.4" 177-185 / 177-532* ±.00004" 1.6" 177-291 / 177-533* ±.00004" 1.8" 177-186 / 177-534* ±.00004" 2.0" 177-187 ±.00004" 2.5" 177-315 ±.00006" 3.0" 177-315 ±.00006" 3.0" 177-317 ±.00006" 3.5" 177-319 ±.00006" 3.6" 177-39 ±.00006" 4.0" 177-297 ±.00008" 5.0" 177-301 ±.00008" 7.0" 177-303 ±.00010" 8.0" 177-305 ±.00010" 9.0" 177-309 ±.00012" 11.0" 177-311 ±.00012"		177-181	±.00004"
.80" 177-287 / 177-529* ±.00004" 1.0" 177-184 / 177-530* ±.00004" 1.2" 177-289 / 177-531* ±.00004" 1.4" 177-185 / 177-532* ±.00004" 1.6" 177-291 / 177-533* ±.00004" 1.8" 177-186 / 177-534* ±.00004" 2.0" 177-187 ±.00004" 2.5" 177-315 ±.00006" 3.0" 177-317 ±.00006" 3.2" 177-295 ±.00006" 3.5" 177-319 ±.00006" 3.6" 177-297 ±.00008" 5.0" 177-299 ±.00008" 6.0" 177-301 ±.00000" 8.0" 177-305 ±.00010" 9.0" 177-307 ±.00010" 11.0" 177-311 ±.00012"	.65"	177-182 / 177-527*	±.00004"
1.0" 177-184 / 177-530* ±.00004" 1.2" 177-289 / 177-531* ±.00004" 1.4" 177-185 / 177-532* ±.00004" 1.6" 177-291 / 177-533* ±.00004" 1.8" 177-186 / 177-534* ±.00004" 2.0" 177-187 ±.00004" 2.4" 177-293 ±.00006" 2.8" 177-188 ±.00006" 3.0" 177-317 ±.00006" 3.2" 177-295 ±.00006" 3.5" 177-319 ±.00006" 4.0" 177-297 ±.00008" 5.0" 177-299 ±.00008" 6.0" 177-301 ±.00000" 8.0" 177-305 ±.00010" 9.0" 177-307 ±.00010" 11.0" 177-311 ±.00012"	.70"	177-183	±.00004"
1.2" 177-289 / 177-531* ±.00004" 1.4" 177-185 / 177-532* ±.00004" 1.6" 177-291 / 177-533* ±.00004" 1.8" 177-186 / 177-534* ±.00004" 2.0" 177-187 ±.00004" 2.4" 177-293 ±.00006" 2.5" 177-315 ±.00006" 3.0" 177-317 ±.00006" 3.2" 177-295 ±.00006" 3.5" 177-319 ±.00006" 3.6" 177-189 ±.00006" 4.0" 177-297 ±.00008" 5.0" 177-301 ±.00008" 6.0" 177-301 ±.00000" 8.0" 177-305 ±.00010" 9.0" 177-307 ±.00012" 11.0" 177-311 ±.00012"	.80"	177-287 / 177-529*	±.00004"
1.4" 177-185 / 177-532* ±.00004" 1.6" 177-291 / 177-533* ±.00004" 1.8" 177-186 / 177-534* ±.00004" 2.0" 177-187 ±.00004" 2.4" 177-293 ±.00006" 2.5" 177-315 ±.00006" 3.0" 177-317 ±.00006" 3.2" 177-295 ±.00006" 3.5" 177-319 ±.00006" 4.0" 177-297 ±.00008" 5.0" 177-299 ±.00008" 6.0" 177-301 ±.00008" 7.0" 177-303 ±.00010" 8.0" 177-307 ±.00010" 10.0" 177-309 ±.00012"	1.0"	177-184 / 177-530*	±.00004"
1.6" 177-291 / 177-533* ±.00004" 1.8" 177-186 / 177-534* ±.00004" 2.0" 177-187 ±.00004" 2.4" 177-293 ±.00006" 2.5" 177-315 ±.00006" 2.8" 177-188 ±.00006" 3.0" 177-317 ±.00006" 3.2" 177-295 ±.00006" 3.5" 177-319 ±.00006" 4.0" 177-297 ±.00008" 5.0" 177-299 ±.00008" 6.0" 177-301 ±.00008" 7.0" 177-303 ±.00010" 8.0" 177-305 ±.00010" 9.0" 177-309 ±.00012" 11.0" 177-311 ±.00012"	1.2"	177-289 / 177-531*	±.00004"
1.8" 177-186 / 177-534* ±.00004" 2.0" 177-187 ±.00004" 2.4" 177-293 ±.00004" 2.5" 177-315 ±.00006" 2.8" 177-188 ±.00006" 3.0" 177-317 ±.00006" 3.2" 177-295 ±.00006" 3.5" 177-319 ±.00006" 3.6" 177-189 ±.00006" 4.0" 177-297 ±.00008" 5.0" 177-299 ±.00008" 6.0" 177-301 ±.00008" 7.0" 177-303 ±.00010" 9.0" 177-307 ±.00010" 10.0" 177-309 ±.00012" 11.0" 177-311 ±.00012"	1.4"	177-185 / 177-532*	±.00004"
2.0" 177-187 ±.00004" 2.4" 177-293 ±.00004" 2.5" 177-315 ±.00006" 2.8" 177-188 ±.00006" 3.0" 177-317 ±.00006" 3.2" 177-295 ±.00006" 3.5" 177-319 ±.00006" 3.6" 177-189 ±.00006" 4.0" 177-297 ±.00008" 5.0" 177-299 ±.00008" 6.0" 177-301 ±.00010" 8.0" 177-305 ±.00010" 9.0" 177-307 ±.00010" 10.0" 177-309 ±.00012"	1.6"	177-291 / 177-533*	±.00004"
2.4" 177-293 ±.00004" 2.5" 177-315 ±.00006" 2.8" 177-188 ±.00006" 3.0" 177-317 ±.00006" 3.2" 177-295 ±.00006" 3.5" 177-319 ±.00006" 3.6" 177-189 ±.00006" 4.0" 177-297 ±.00008" 5.0" 177-299 ±.00008" 6.0" 177-301 ±.00008" 7.0" 177-303 ±.00010" 8.0" 177-305 ±.00010" 9.0" 177-307 ±.00010" 10.0" 177-309 ±.00012" 11.0" 177-311 ±.00012"	1.8"	177-186 / 177-534*	±.00004"
2.5" 177-315 ±.00006" 2.8" 177-188 ±.00006" 3.0" 177-317 ±.00006" 3.2" 177-295 ±.00006" 3.5" 177-319 ±.00006" 3.6" 177-189 ±.00006" 4.0" 177-297 ±.00008" 5.0" 177-299 ±.00008" 6.0" 177-301 ±.00008" 7.0" 177-303 ±.00010" 8.0" 177-305 ±.00010" 9.0" 177-307 ±.00010" 10.0" 177-309 ±.00012" 11.0" 177-311 ±.00012"	2.0"	177-187	±.00004"
2.8" 177-188 ±.00006" 3.0" 177-317 ±.00006" 3.2" 177-295 ±.00006" 3.5" 177-319 ±.00006" 3.6" 177-189 ±.00006" 4.0" 177-297 ±.00008" 5.0" 177-299 ±.00008" 6.0" 177-301 ±.00008" 7.0" 177-303 ±.00010" 8.0" 177-305 ±.00010" 9.0" 177-307 ±.00010" 10.0" 177-309 ±.00012" 11.0" 177-311 ±.00012"	2.4"	177-293	±.00004"
3.0" 177-317 ±.00006" 3.2" 177-295 ±.00006" 3.5" 177-319 ±.00006" 3.6" 177-189 ±.00006" 4.0" 177-297 ±.00008" 5.0" 177-299 ±.00008" 6.0" 177-301 ±.00008" 7.0" 177-303 ±.00010" 8.0" 177-305 ±.00010" 9.0" 177-307 ±.00010" 10.0" 177-309 ±.00012" 11.0" 177-311 ±.00012"	2.5"	177-315	±.00006"
3.2" 177-295 ±.00006" 3.5" 177-319 ±.00006" 3.6" 177-189 ±.00006" 4.0" 177-297 ±.00008" 5.0" 177-299 ±.00008" 6.0" 177-301 ±.00008" 7.0" 177-303 ±.00010" 8.0" 177-305 ±.00010" 9.0" 177-307 ±.00010" 10.0" 177-309 ±.00012" 11.0" 177-311 ±.00012"	2.8"	177-188	±.00006"
3.5" 177-319 ±.00006" 3.6" 177-189 ±.00006" 4.0" 177-297 ±.00008" 5.0" 177-299 ±.00008" 6.0" 177-301 ±.00008" 7.0" 177-303 ±.00010" 8.0" 177-305 ±.00010" 9.0" 177-307 ±.00010" 10.0" 177-309 ±.00012" 11.0" 177-311 ±.00012"		177-317	±.00006"
3.6" 177-189 ±.00006" 4.0" 177-297 ±.00008" 5.0" 177-299 ±.00008" 6.0" 177-301 ±.00008" 7.0" 177-303 ±.00010" 8.0" 177-305 ±.00010" 9.0" 177-307 ±.00010" 10.0" 177-309 ±.00012" 11.0" 177-311 ±.00012"		177-295	±.00006"
4.0" 177-297 ±.00008" 5.0" 177-299 ±.00008" 6.0" 177-301 ±.00008" 7.0" 177-303 ±.00010" 8.0" 177-305 ±.00010" 9.0" 177-307 ±.00010" 10.0" 177-309 ±.00012" 11.0" 177-311 ±.00012"	3.5"	177-319	±.00006"
5.0" 177-299 ±.00008" 6.0" 177-301 ±.00008" 7.0" 177-303 ±.00010" 8.0" 177-305 ±.00010" 9.0" 177-307 ±.00010" 10.0" 177-309 ±.00012" 11.0" 177-311 ±.00012"	3.6"	177-189	±.00006"
6.0" 177-301 ±.00008" 7.0" 177-303 ±.00010" 8.0" 177-305 ±.00010" 9.0" 177-307 ±.00010" 10.0" 177-309 ±.00012" 11.0" 177-311 ±.00012"		177-297	±.00008"
7.0" 177-303 ±.00010" 8.0" 177-305 ±.00010" 9.0" 177-307 ±.00010" 10.0" 177-309 ±.00012" 11.0" 177-311 ±.00012"	5.0"	177-299	±.00008"
8.0" 177-305 ±.00010" 9.0" 177-307 ±.00010" 10.0" 177-309 ±.00012" 11.0" 177-311 ±.00012"	6.0"	177-301	
9.0" 177-307 ±.00010" 10.0" 177-309 ±.00012" 11.0" 177-311 ±.00012"	7.0"	177-303	
10.0" 177-309 ±.00012" 11.0" 177-311 ±.00012"		177-305	±.00010"
11.0" 177-311 ±.00012"	9.0"	177-307	
		177-309	
12.0" 177-313 ±.00012"		177-311	
	12.0"	177-313	±.00012"

*Ceramic

Metric

Size	Order No.	Accuracy
1mm	177-220	±1.5µm
1.1mm	177-222	±1.5µm
1.2mm	177-225	±1.5µm
1.3mm	177-227	±1.5µm
1.4mm	177-230	±1.5µm
1.75mm	177-236	±1.5µm
2mm	177-239	±1.5µm
2.25mm	177-242	±1.5µm
2.5mm	177-208	±1.5µm
2.75mm	177-246	±1.5µm
3mm	177-248	±1.5µm
3.25mm	177-250	±1.5µm
3.5mm	177-252	±1.5µm
3.75mm	177-255	±1.5µm
4mm	177-204	±1.5µm
4.5mm	177-257	±1.5µm
5mm	177-205	±1.5µm
5.5mm	177-263	±1.5µm
6mm	177-267 / 177-420*	±1.5µm
6.5mm	177-271	±1.5µm
7mm	177-275	±1.5µm
8mm	177-125 / 177-423*	±1.5µm
10mm	177-126 / 177-424*	±1.5µm
12mm	177-284 / 177-425*	±1.5µm
14mm	177-132	±1.5µm
16mm	177-177 / 177-427*	±1.5µm
17mm	177-133	±1.5µm
20mm	177-286 / 177-429*	±1.5µm
25mm	177-139 / 177-430*	±1.5µm
30mm	177-288 / 177-431*	±1.5µm
35mm	177-140 / 177-432*	±1.5µm
40mm	177-290 / 177-433*	±1.5µm
45mm	177-178 / 177-434*	±1.5µm
50mm	177-146	±1.5µm
60mm	177-292	±1.5µm
62mm	177-314	±1.5µm
70mm	177-147	±1.5µm
75mm	177-316	±1.5µm
80mm	177-294	±1.5µm
87mm	177-318	±1.5µm
90mm	177-148	±1.5µm
100mm	177-296	±1.5µm
125mm	177-298	±2.5µm
150mm	177-300	±2.5µm
175mm	177-302	±2.5µm
200mm	177-304	±2.5µm
225mm	177-306	±2.5µm
250mm	177-308	±2.5µm
275mm	177-310	±2.5µm
300mm	177-312	±2.5μm

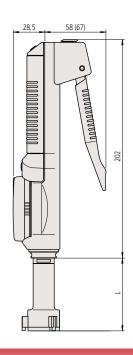
*Ceramic



Dimensions

Dimensions

Borematic

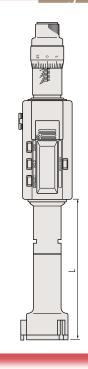


Unit: mm

Range	L
6-12	83
12-20	53
20-30	59
30-50	67
50-125	75

(): 50-125mm model

Digimatic Holtest

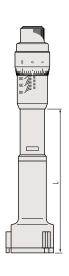


Unit: mm

Range	L
6-12	59
12-20	84
20-30	93
30-50	103.8
50-100	105.4
100-300	151.4

Holtest

Unit: mm



Range	L
2-2.5	12
2.5-3	12
3-4	22
4-5	22
5-6	22
6-8	59
8-10	59
10-12	59
12-16	82
16-20	82
20-25	94
25-30	94
30-40	102
40-50	102
50-63	105
62-75	105
75-88	105
87-100	105

Range	L
100-125	161
125-150	161
150-175	161
175-200	161
200-225	161
225-250	161
250-275	161
275-300	161

Holtest Type II





Range	L
12-16	82
16-20	82
20-25	94
25-30	94
30-40	102
40-50	102
50-63	105
62-75	105
75-88	105
87-100	105
100-125	161
125-150	161
150-175	161
175-200	161
200-225	161
225-250	161
250-275	161
275-300	161

Unit: mm



Our products are classified as regulated items under Japanese Foreign Exchange and Foreign Trade Law. Please consult us in advance if you wish to export our products to any other country. If the purchased product is exported, even though it is not a regulated item (Catch-All controls item), the customer service available for that product may be affected. If you have any questions, please consult your local Mitutoyo sales

Coordinate Measuring Machines

Vision Measuring Systems

Form Measurement

Optical Measuring

Sensor Systems

Test Equipment and

Digital Scale and DRO Systems

Small Tool Instruments and Data Management

PAT. JP1783035, JP1783036, JP1845485, JP1745486, US4879508, US4878013, US5053715, EP0248165, EP0404980, EP0240020, CN87102580, CN87102624, CN89106051

Note: All information regarding our products, and in particular the illustrations, drawings, dimensional and performance data contained in this pamphlet, as well as other technical data are to be regarded as approximate average values. We therefore reserve the right to make changes to the corresponding designs, dimensions and weights. The stated standards, similar technical regulations, descriptions and illustrations of the products were valid at the time of printing. Only quotations submitted by ourselves may be reparated as definitive

may be regarded as definitive.

Our products are classified as regulated items under Japanese Foreign Exchange and Foreign Trade Law. Please consult us in advance if you wish to export our products to any other country. If the purchased product is exported, even though it is not a regulated item (Catch-All controls item), the customer service available for that product may be affected. If you have any questions, please consult your local Mitutoyo sales office.

Mitutoyo Corporation

20-1, Sakado 1-Chome, Takatsu-ku, Kawasaki-shi, Kanagawa 213-8533, Japan T +81 (0) 44 813-8230 F +81 (0) 44 813-8231 http://www.mitutoyo.co.jp

